Instructions

XD Diesel Exhaust Fluid (DEF) Hose Reels



3A1767D EN

For use with Diesel Exhaust Fluid only. For professional use only.

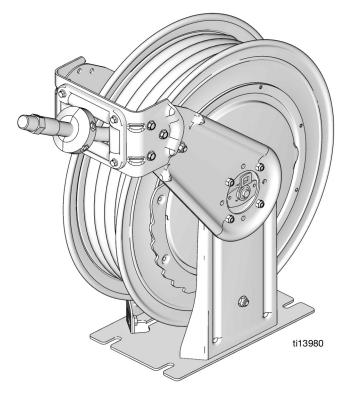
Not approved for use in European explosive atmosphere locations.

Application markets include: mobile equipment servicing and industrial plants.

Models: Page 3



Important Safety Instructions Read all warnings and instructions in this manual. Save these instructions.



Warnings

The following warnings are for the setup, use, grounding, maintenance, and repair of this equipment. The exclamation point symbol alerts you to a general warning and the hazard symbol refers to procedure-specific risk. Refer back to these warnings. Additional, product-specific warnings may be found throughout the body of this manual where applicable.

****	 FIRE AND EXPLOSION HAZARD When flammable fluids are present in the work area, such as gasoline and windshield wiper fluid, be aware that flammable fumes can ignite or explode. To help prevent fire and explosion: Use equipment only in well ventilated area. Eliminate all ignition sources, such as cigarettes and portable electric lamps. Keep work area free of debris, including rags and spilled or open containers of solvent and gasoline. Do not plug or unplug power cords or turn lights on or off when flammable fumes are present. Ground all equipment in the work area. Use only grounded hoses. If there is static sparking or you feel a shock, stop operation immediately. Do not use equipment until you identify and correct the problem. Keep a working fire extinguisher in the work area.
MPalburPS	 EQUIPMENT MISUSE HAZARD Misuse can cause death or serious injury. Do not operate the unit when fatigued or under the influence of drugs or alcohol. Do not exceed the maximum working pressure or temperature rating of the lowest rated system component. See Technical Data in all equipment manuals. Use fluids and solvents that are compatible with equipment wetted parts. See Technical Data in all equipment manuals. For complete information about your material, request MSDS from distributor or retailer. Do not leave the work area while equipment is energized or under pressure. Turn off all equipment and follow the Pressure Relief Procedure when equipment is not in use. Check equipment daily. Repair or replace worn or damaged parts immediately with genuine manufacturer's replacement parts only. Do not alter or modify equipment. Use equipment only for its intended purpose. Call your distributor for information. Route hoses and cables away from traffic areas, sharp edges, moving parts, and hot surfaces. Do not kink or over bend hoses or use hoses to pull equipment. Keep children and animals away from work area. Comply with all applicable safety regulations.
MPalburPS	 PRESSURIZED EQUIPMENT HAZARD Fluid from the gun/dispense valve, leaks, or ruptured components can splash in the eyes or on skin and cause serious injury. Follow the Pressure Relief Procedure when you stop spraying and before cleaning, checking, or servicing equipment. Tighten all fluid connections before operating the equipment. Check hoses, tubes, and couplings daily. Replace worn or damaged parts immediately.

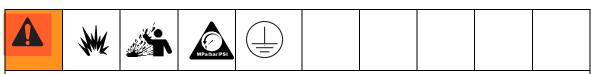
MPathari PSt	 MOVING PARTS HAZARD Moving parts can pinch, cut or amputate fingers and other body parts. Keep clear of moving parts. Do not operate equipment with protective guards or covers removed. Pressurized equipment can start without warning. Before checking, moving, or servicing equipment, follow the Pressure Relief Procedure and disconnect all power sources.
	 PERSONAL PROTECTIVE EQUIPMENT You must wear appropriate protective equipment when operating, servicing, or when in the operating area of the equipment to help protect you from serious injury, including eye injury, hearing loss, inhalation of toxic fumes, and burns. This equipment includes but is not limited to: Protective eyewear, and hearing protection. Respirators, protective clothing, and gloves as recommended by the fluid and solvent manufacturer.

Models

Each model shown in the table below is available in several colors. The last character of each model no. indicates the hose reel color. A = white, B = Metallic Blue and F = Yellow. On the table below, this last character is represented by the generic # symbol. For example, to show the complete model number for a white HSDD5# model hose reel, the symbol # is replaced with "A". The complete model number is: HSDD5A.

Madal Na	Model No. Application		Maximum Pressure		ssure
Model No.	Application	Size	PSI	Bar	Мра
HSDD5#	Diesel Exhaust Fluid	3/4 inch	50	3.4	0.34
HSDDD#	Diesel Exhaust Fluid	3/4 inch	50	3.4	0.34

Installation



A *bleed-type master air valve (E), thermal relief valve (H) and fluid drain valve (J)* are required in your system installation. These (user supplied) components help reduce the risk of serious injury.

- The hose reel must be grounded.
- The *bleed-type master air valve (E)* relieves air trapped between this valve and the pump after the air is shut off. Trapped air can cause the pump to cycle unexpectedly, therefore locate the valve close to the pump.
- The *thermal relief valve (H) and fluid drain valve (J)* assist in relieving fluid pressure in the displacement pump, hose and dispense valve. Triggering the *dispensing valve (N)* to relieve pressure may not be sufficient. Open the *fluid drain valve (J)* to relieve fluid pressure that may be captured elsewhere in the system.

Typical Installation Layout

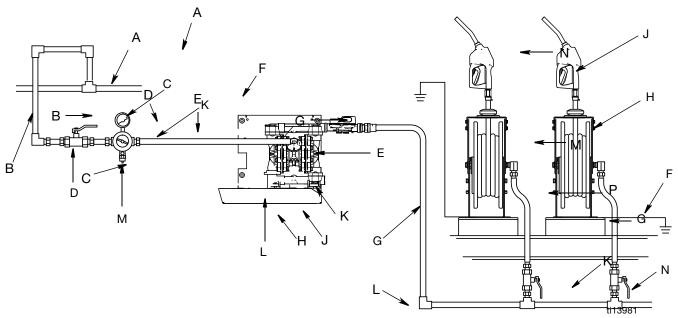
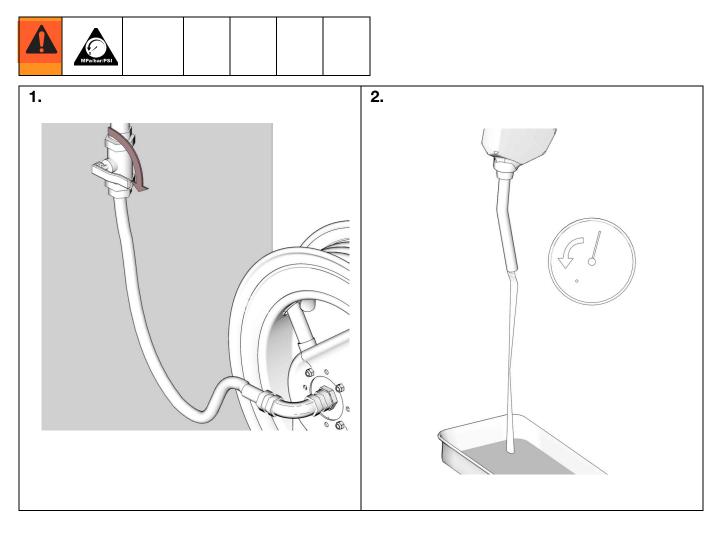


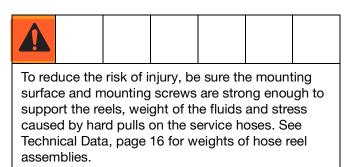
FIG. 1

- A Main air supply
- B Pump air supply
- C Air regulator
- D Bleed-type master air valve (user supplied, required)
- E Pump
- F Grounding wire (user supplied, required for pump and hose reel)
- G Fluid line
- H Hose reel
- J Dispensing valve
- K Air Supply Line
- L Nozzle Tray
- M Safety Valve (set to 50 psi (3.4 bar, 03.4 MPa)
- N Fluid Shutoff Valve

Pressure Relief Procedure



All Mountings



NOTE: Reels perform best when arm allows hose to pull straight off the spool as shown in FIG. 2 and FIG. 3.

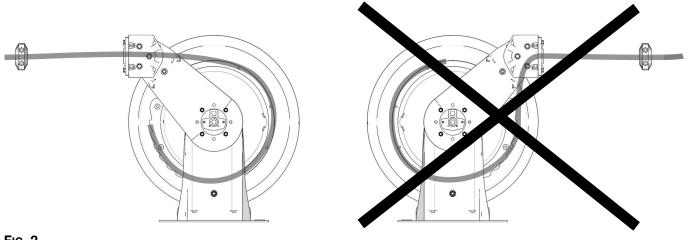
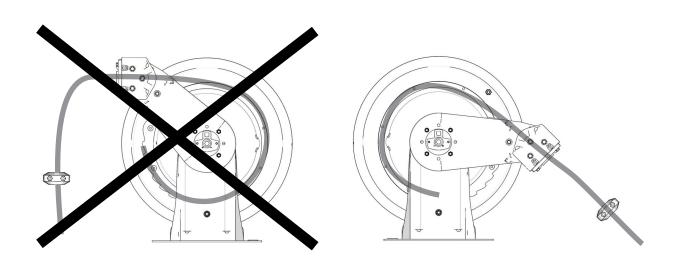
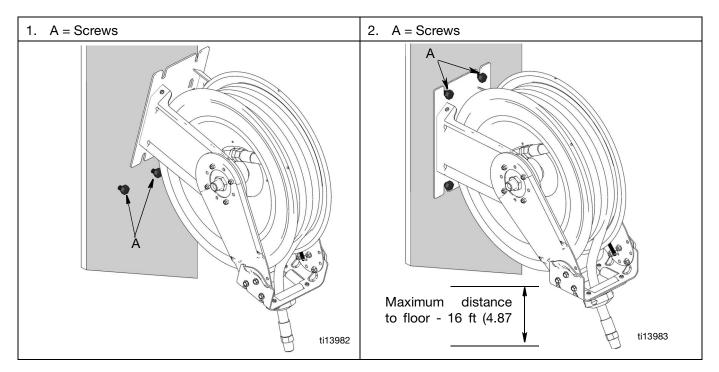


FIG. 2

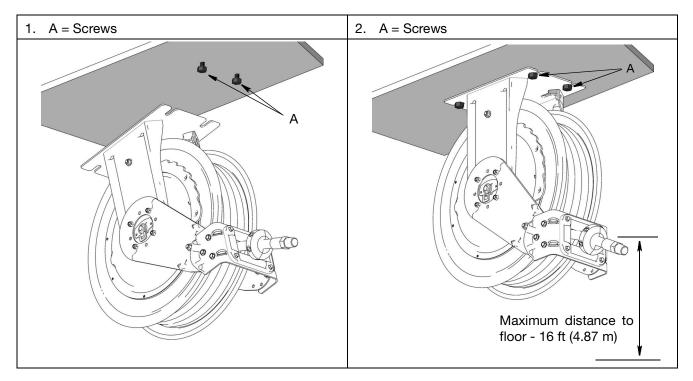




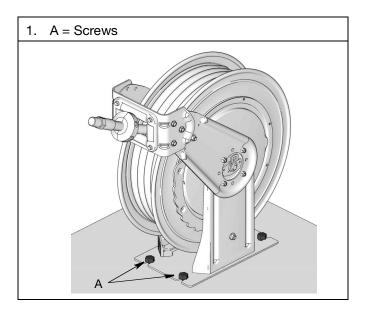
Wall Mounting



Ceiling Mounting

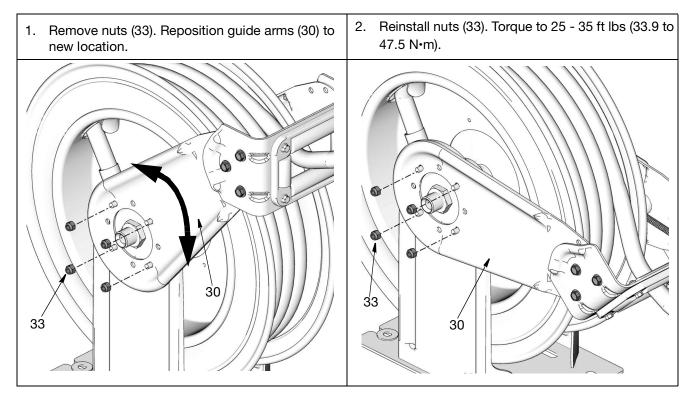


Truck Bed Mounting




Changing Position of Guide Arms (30)

|--|--|--|--|--|--|

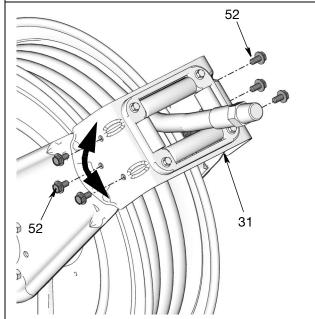


Changing Hose Guide (31) Position

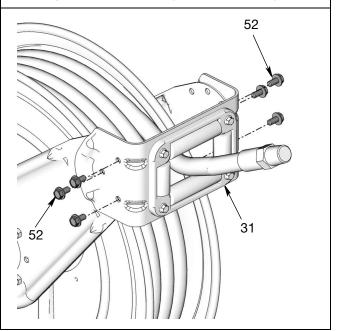




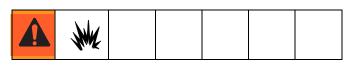
1. Remove screws (52) and nuts (53) (not shown). Reposition hose guide (31) to new location.



2. Reinstall screws (52) and nuts (53) (not shown). Torque to 25 - 35 ft lbs (33.9 to 47.5 N·m).



Flushing



<u>Before</u> installing meter or dispense valve to end of hose, flush supply line with a solvent compatible with the fluid you are dispensing.

1. Place end of hose in waste container.	2. Blow out entire supply line with air.
3. Flush equipment with DEF until fluid runs clear.	

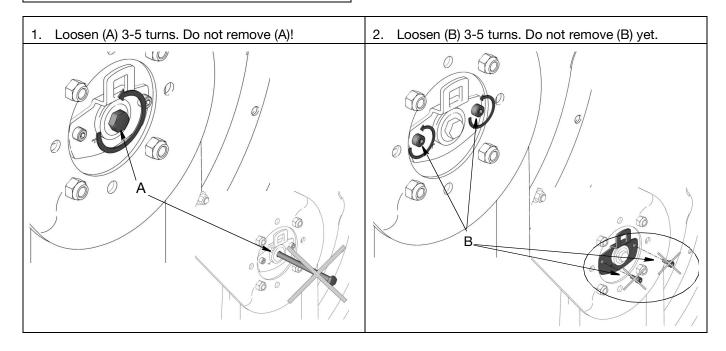
Adjusting Spring Tension

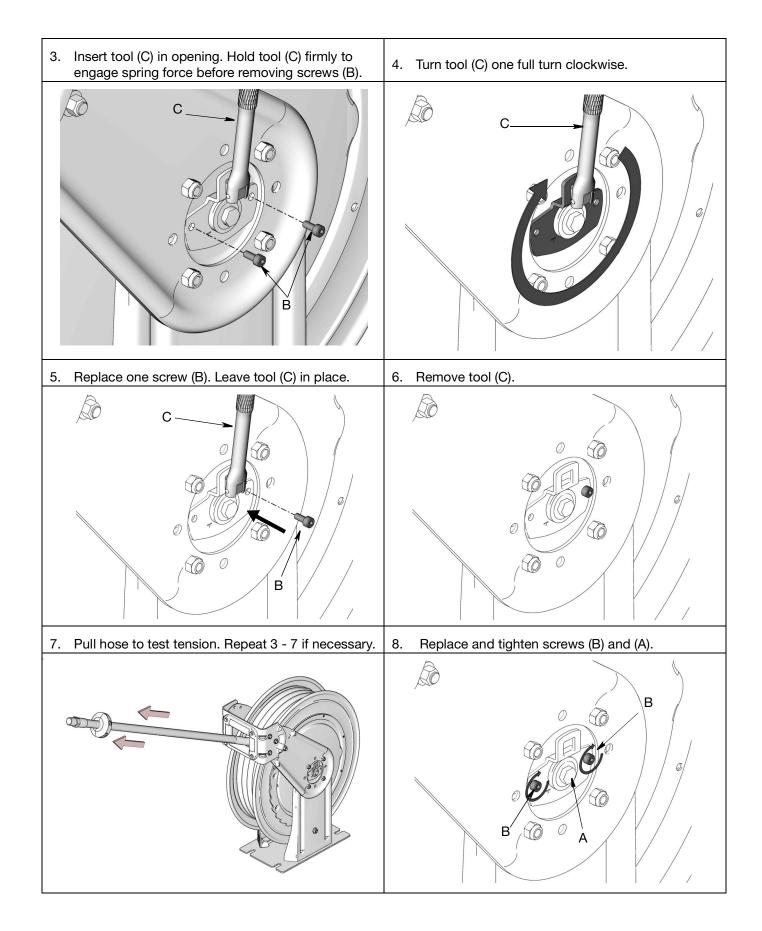
Increasing Spring Tension



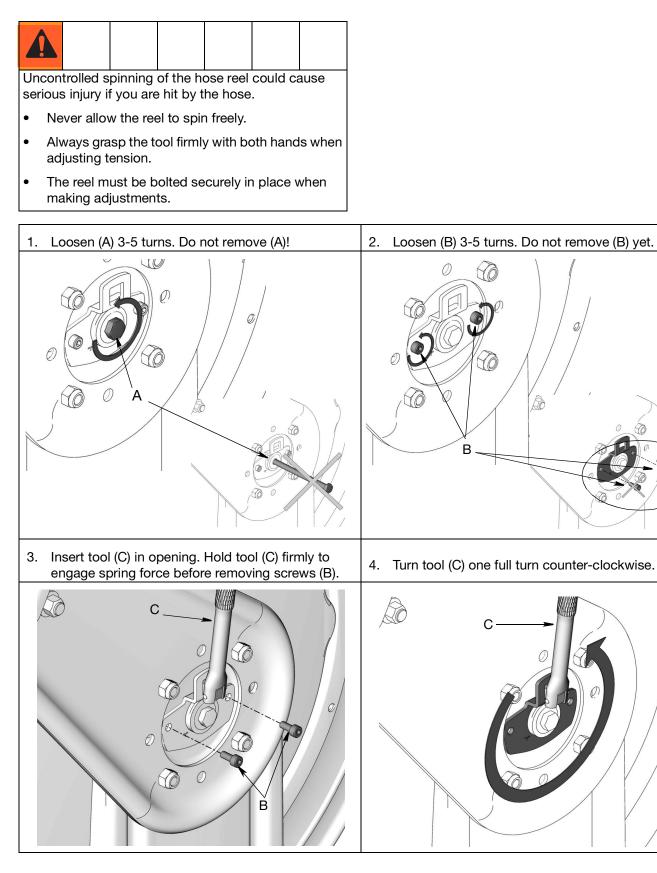
Uncontrolled spinning of the hose reel could cause serious injury if you are hit by the hose or the adjusting tool (C).

- Never allow the reel to spin freely.
- Always grasp the tool firmly with both hands when adjusting tension.
- The reel must be bolted securely in place when making adjustments.

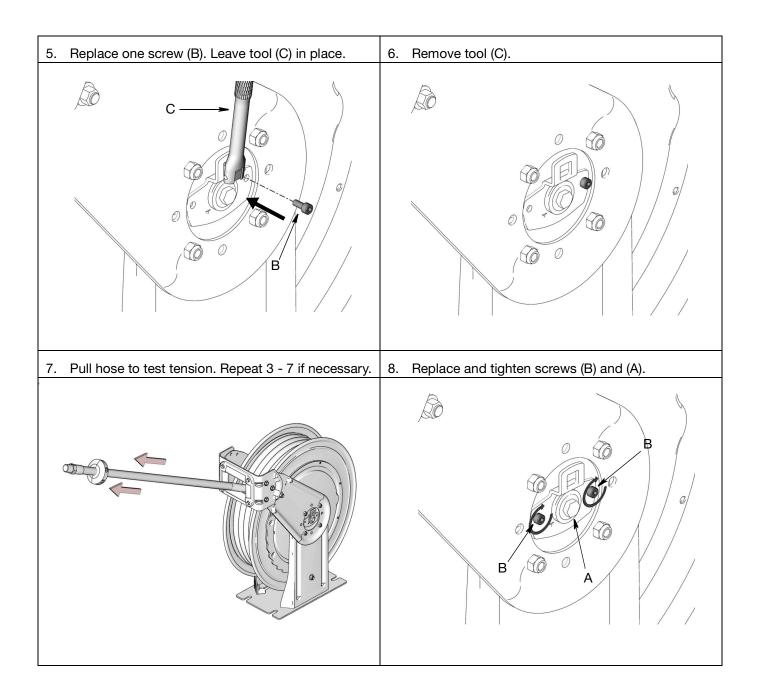




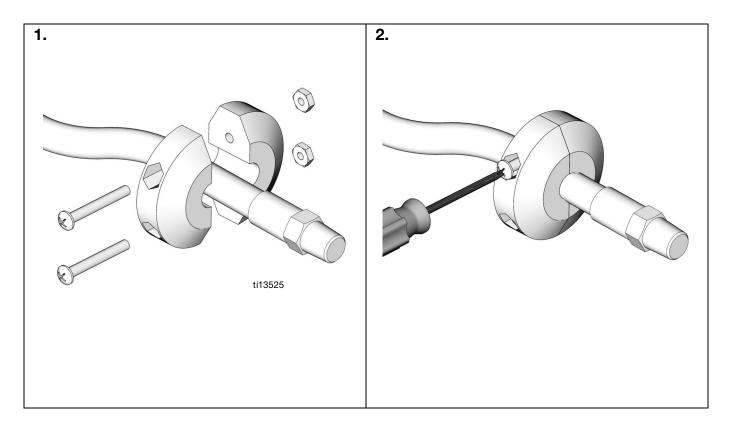
Decreasing Spring Tension



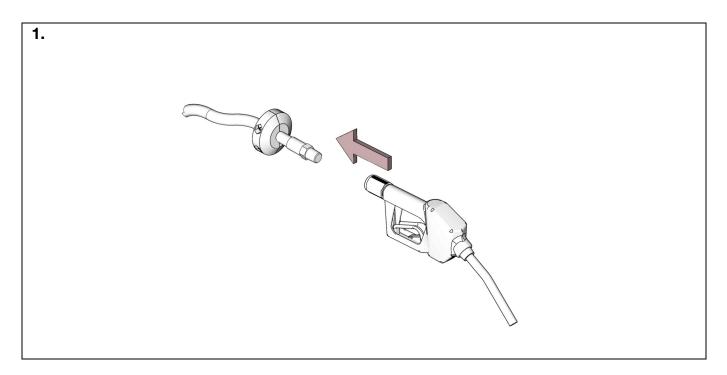
Ø



Hose Stopper Installation



Installing Nozzle



Parts Parts

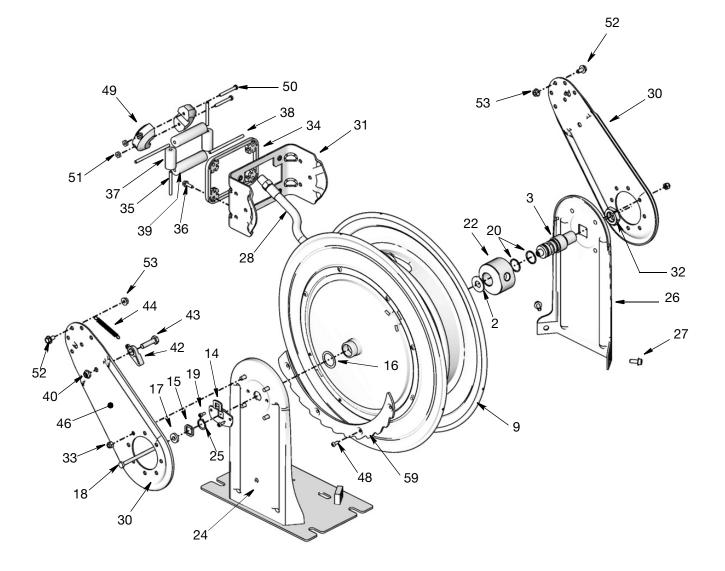
1‡ SHAFT, spring (not shown) 2 15Y781 WASHER, flat (not shown) 3† KIT, shaft, swivel 4‡ KEY, square (not shown) 5‡ HUB, power, spring (not shown) 7‡ WASHER, flat, spring side (not shown) 7‡ WASHER, flat, spring side (not shown) 9‡ FLANGE, set, black 10‡ SPRING, power, 21 turn (not shown) 11‡ COVER, spring, black (not shown) 12‡ GASKET (not shown) 14 15Y122 ADJUSTER, power spring 15 WASHER, flat, square center 16 WASHER, flat 31 id 17 16A719 WASHER, flat 18 278151 SCREW, swivel shaft 19 107100 SCREW, cap 20† 110956 PACKING, o-ring, buna-n 22† SWIVEL, elbow 24 16A147 BASE, painted, all models white 16A148 BASE, painted, all models wellow 16A149 BASE, painted, all models desert sand 25 RING, retaining, ext, 22mm 26 16A134 PEDESTAL, arm,	Qty 1 1 1 1 1 1 1 1 1 1 1 1 1
 15Y781 WASHER, flat (not shown) KIT, shaft, swivel KEY, square (not shown) KEY, square (not shown) HUB, power, spring (not shown) WASHER, flat, spring side (not shown) FLANGE, set, black SPRING, power, 21 turn (not shown) SPRING, power, 21 turn (not shown) COVER, spring, black (not shown) GASKET (not shown) GASKET (not shown) SWASHER, flat, square center WASHER, flat, square center WASHER, flat 31 id MASHER, flat 31 id MASHER, flat 31 id T16A719 WASHER, flat 278151 SCREW, swivel shaft 19107100 SCREW, cap 110956 PACKING, o-ring, buna-n SWIVEL, elbow 16A146 BASE, painted, all models white 16A147 BASE, painted, all models white 16A148 BASE, painted, all models desert sand RING, retaining, ext, 22mm 16A134 PEDESTAL, arm, swivel side, all models white 16A135 PEDESTAL, arm, swivel side, all models white 16A136 PEDESTAL, arm, swivel side, all models white 16A137 PEDESTAL, arm, swivel side, all models white 16A137 PEDESTAL, arm, swivel side, all models desert sand 2716A691 SCREW, socket head 28125242 HOSE, DEF, 50 ft, 3/4 BSPP x 3/4 BSPP (HSDD5# models only) 	1 1 1 1 1 1 1 1 1 1 1 1 2 2
 15Y781 WASHER, flat (not shown) KIT, shaft, swivel KEY, square (not shown) KEY, square (not shown) HUB, power, spring (not shown) WASHER, flat, spring side (not shown) FLANGE, set, black SPRING, power, 21 turn (not shown) SPRING, power, 21 turn (not shown) COVER, spring, black (not shown) GASKET (not shown) GASKET (not shown) SWASHER, flat, square center WASHER, flat, square center WASHER, flat 31 id MASHER, flat 31 id MASHER, flat 31 id T16A719 WASHER, flat 278151 SCREW, swivel shaft 19107100 SCREW, cap 110956 PACKING, o-ring, buna-n SWIVEL, elbow 16A146 BASE, painted, all models white 16A147 BASE, painted, all models white 16A148 BASE, painted, all models desert sand RING, retaining, ext, 22mm 16A134 PEDESTAL, arm, swivel side, all models white 16A135 PEDESTAL, arm, swivel side, all models white 16A136 PEDESTAL, arm, swivel side, all models white 16A137 PEDESTAL, arm, swivel side, all models white 16A137 PEDESTAL, arm, swivel side, all models desert sand 2716A691 SCREW, socket head 28125242 HOSE, DEF, 50 ft, 3/4 BSPP x 3/4 BSPP (HSDD5# models only) 	1 1 1 1 1 1 1 1 1 1 1 1 2 2
4‡ KEY, square (not shown) 5‡ HUB, power, spring (not shown) 7‡ WASHER, flat, spring side (not shown) 9‡ FLANGE, set, black 10‡ SPRING, power, 21 turn (not shown) 11‡ COVER, spring, black (not shown) 12‡ GASKET (not shown) 14 15Y122 ADJUSTER, power spring 15 WASHER, flat, square center 16 WASHER, flat 31 id 17 16A719 18 278151 SCREW, swivel shaft 19 107100 SCREW, cap 20† 110956 PACKING, o-ring, buna-n 22‡ SWIVEL, elbow 24 16A146 BASE, painted, all models white 16A147 BASE, painted, all models wellic blue 16A148 BASE, painted, all models desert sand 25 RING, retaining, ext, 22mm 26 16A134 PEDESTAL, arm, swivel side, all models white 16A135 PEDESTAL, arm, swivel side, all models white 16A136 PEDESTAL, arm, swivel side, all models desert sand	1 1 1 1 1 1 1 1 1 1 1 1 2 2
5‡HUB, power, spring (not shown)7‡WASHER, flat, spring side (not shown)9‡FLANGE, set, black10‡SPRING, power, 21 turn (not shown)11‡COVER, spring, black (not shown)12‡GASKET (not shown)1415Y122ADJUSTER, power spring15WASHER, flat, square center16WASHER, flat 31 id1716A71918278151SCREW, swivel shaft1910710020†110956PACKING, o-ring, buna-n22†SWIVEL, elbow2416A146BASE, painted, all models white16A147BASE, painted, all models desert sand25RING, retaining, ext, 22mm2616A134PEDESTAL, arm, swivel side, all models white16A135PEDESTAL, arm, swivel side, all models white16A136PEDESTAL, arm, swivel side, all models white16A137PEDESTAL, arm, swivel side, all models desert sand2716A691SCREW, socket head28125242HOSE, DEF, 50 ft, 3/4 BSPP x 3/4 BSPP (HSDD5# models only)	$1 \\ 1 \\ 1 \\ 1 \\ 1 \\ 1 \\ 1 \\ 1 \\ 1 \\ 1 \\$
7‡ WASHER, flat, spring side (not shown) 9‡ FLANGE, set, black 10‡ SPRING, power, 21 turn (not shown) 11‡ COVER, spring, black (not shown) 12‡ GASKET (not shown) 14 15Y122 ADJUSTER, power spring 15 WASHER, flat, square center 16 WASHER, flat 31 id 17 16A719 18 278151 SCREW, swivel shaft 19 107100 SCREW, cap 20† 110956 PACKING, o-ring, buna-n 22† SWIVEL, elbow 24 16A146 BASE, painted, all models white 16A147 BASE, painted, all models metallic blue 16A148 BASE, painted, all models desert sand 25 RING, retaining, ext, 22mm 26 16A134 PEDESTAL, arm, swivel side, all models white 16A135 PEDESTAL, arm, swivel side, all models white 16A136 PEDESTAL, arm, swivel side, all models desert sand 27 16A691 SCREW, socket head 28 125242 HOSE,	1 1 1 1 1 1 1 2 2
shown)9‡FLANGE, set, black10‡SPRING, power, 21 turn (not shown)11‡COVER, spring, black (not shown)12‡GASKET (not shown)1415Y122ADJUSTER, power spring15WASHER, flat, square center16WASHER, flat, square center16WASHER, flat1716A719WASHER, flat18278151SCREW, swivel shaft19107100SCREW, cap20†110956PACKING, o-ring, buna-n22†SWIVEL, elbow2416A146BASE, painted, all models white16A147BASE, painted, all models metallic blue16A148BASE, painted, all models desert sand25RING, retaining, ext, 22mm2616A134PEDESTAL, arm, swivel side, all models white16A135PEDESTAL, arm, swivel side, all models white16A136PEDESTAL, arm, swivel side, all models desert sand2716A691SCREW, socket head28125242HOSE, DEF, 50 ft, 3/4 BSPP x 3/4 BSPP (HSDD5# models only)	1 1 1 1 1 1 1 1 2 2
9‡FLANGE, set, black10‡SPRING, power, 21 turn (not shown)11‡COVER, spring, black (not shown)12‡GASKET (not shown)1415Y122ADJUSTER, power spring15WASHER, flat, square center16WASHER, flat 31 id1716A71918278151SCREW, swivel shaft1910710010956PACKING, o-ring, buna-n22†SWIVEL, elbow2416A146BASE, painted, all models white16A147BASE, painted, all models metallic blue16A148BASE, painted, all models desert sand25RING, retaining, ext, 22mm2616A134PEDESTAL, arm, swivel side, all models white16A135PEDESTAL, arm, swivel side, all models white16A137PEDESTAL, arm, swivel side, all models desert sand2716A691SCREW, socket head28125242HOSE, DEF, 50 ft, 3/4 BSPP x 3/4 BSPP (HSDD5# models only)	1 1 1 1 1 1 1 2 2
10‡ SPRING, power, 21 turn (not shown) 11‡ COVER, spring, black (not shown) 12‡ GASKET (not shown) 14 15Y122 ADJUSTER, power spring 15 WASHER, flat, square center 16 WASHER, flat 31 id 17 16A719 WASHER, flat 18 278151 SCREW, swivel shaft 19 107100 SCREW, cap 20† 110956 PACKING, o-ring, buna-n 22† SWIVEL, elbow 24 16A146 BASE, painted, all models white 16A147 BASE, painted, all models metallic blue 16A148 BASE, painted, all models desert sand 25 RING, retaining, ext, 22mm 26 16A134 PEDESTAL, arm, swivel side, all models desert sand 25 RING, retaining, ext, 22mm 26 16A135 PEDESTAL, arm, swivel side, all models desert sand 27 16A136 PEDESTAL, arm, swivel side, all models white 16A137 PEDESTAL, arm, swivel side, all models desert sand 27 16A691 SCREW, socket head 28 125242 HOSE, DEF, 50 ft, 3/4 BSPP	1 1 1 1 1 1 1 2 2
shown)111COVER, spring, black (not shown)121GASKET (not shown)1415Y122ADJUSTER, power spring15WASHER, flat, square center16WASHER, flat 31 id1716A719WASHER, flat18278151SCREW, swivel shaft19107100SCREW, cap20†110956PACKING, o-ring, buna-n22†SWIVEL, elbow2416A146BASE, painted, all models white16A147BASE, painted, all models metallic blue16A148BASE, painted, all models desert sand25RING, retaining, ext, 22mm2616A134PEDESTAL, arm, swivel side, all models white16A135PEDESTAL, arm, swivel side, all models, yellow16A137PEDESTAL, arm, swivel side, all models, yellow16A137PEDESTAL, arm, swivel side, all models, gellow16A137PEDESTAL, arm, swivel side, all models, gellow16A137PEDESTAL, arm, swivel side, all models, gellow16A137PEDESTAL, arm, swivel side, all models desert sand2716A691SCREW, socket head28125242HOSE, DEF, 50 ft, 3/4 BSPP x 3/4 BSPP (HSDD5# models only)	1 1 1 2 2
11‡ COVER, spring, black (not shown) 12‡ GASKET (not shown) 14 15Y122 ADJUSTER, power spring 15 WASHER, flat, square center 16 WASHER, flat 31 id 17 16A719 WASHER, flat 18 278151 SCREW, swivel shaft 19 107100 SCREW, cap 20† 110956 PACKING, o-ring, buna-n 22† SWIVEL, elbow 24 16A146 BASE, painted, all models white 16A147 BASE, painted, all models metallic blue 16A148 BASE, painted, all models desert sand 25 RING, retaining, ext, 22mm 26 16A134 PEDESTAL, arm, swivel side, all models white 16A135 PEDESTAL, arm, swivel side, all models white 16A136 PEDESTAL, arm, swivel side, all models, yellow 16A137 PEDESTAL, arm, swivel side, all models desert sand 27 16A691 SCREW, socket head 28 125242 HOSE, DEF, 50 ft, 3/4 BSPP x 3/4 BSPP (HSDD5# models only)	1 1 1 2 2
12‡ GASKET (not shown) 14 15Y122 ADJUSTER, power spring 15 WASHER, flat, square center 16 WASHER, flat 31 id 17 16A719 WASHER, flat 18 278151 SCREW, swivel shaft 19 107100 SCREW, cap 20† 110956 PACKING, o-ring, buna-n 22† SWIVEL, elbow 24 16A146 BASE, painted, all models white 16A147 BASE, painted, all models metallic blue 16A148 BASE, painted, all models desert sand 25 RING, retaining, ext, 22mm 26 16A134 PEDESTAL, arm, swivel side, all models white 16A135 PEDESTAL, arm, swivel side, all models white 16A136 PEDESTAL, arm, swivel side, all models, yellow 16A137 PEDESTAL, arm, swivel side, all models, yellow 16A137 PEDESTAL, arm, swivel side, all models desert sand 27 16A691 SCREW, socket head 28 125242 HOSE, DEF, 50 ft, 3/4 BSPP x 3/4 BSPP (HSDD5# models only)	1 1 1 2 2
14 15Y122 ADJUSTER, power spring 15 WASHER, flat, square center 16 WASHER, flat 31 id 17 16A719 WASHER, flat 18 278151 SCREW, swivel shaft 19 107100 SCREW, cap 20† 110956 PACKING, o-ring, buna-n 22† SWIVEL, elbow 24 16A146 BASE, painted, all models white 16A147 BASE, painted, all models metallic blue 16A148 BASE, painted, all models desert sand 25 RING, retaining, ext, 22mm 26 16A134 PEDESTAL, arm, swivel side, all models white 16A135 PEDESTAL, arm, swivel side, all models white 16A136 PEDESTAL, arm, swivel side, all models, yellow 16A137 PEDESTAL, arm, swivel side, all models, yellow 16A137 PEDESTAL, arm, swivel side, all models desert sand 27 16A691 SCREW, socket head 28 125242 HOSE, DEF, 50 ft, 3/4 BSPP x 3/4 BSPP (HSDD5# models only)	1 1 1 2 2
 15 WASHER, flat, square center 16 WASHER, flat 31 id 17 16A719 WASHER, flat 18 278151 SCREW, swivel shaft 19 107100 SCREW, cap 20† 110956 PACKING, o-ring, buna-n 22† SWIVEL, elbow 24 16A146 BASE, painted, all models white 16A147 BASE, painted, all models metallic blue 16A148 BASE, painted, all models yellow 16A149 BASE, painted, all models desert sand 25 RING, retaining, ext, 22mm 26 16A134 PEDESTAL, arm, swivel side, all models white 16A135 PEDESTAL, arm, swivel side, all models white 16A136 PEDESTAL, arm, swivel side, all models, yellow 16A137 PEDESTAL, arm, swivel side, all models, yellow 16A137 PEDESTAL, arm, swivel side, all models desert sand 27 16A691 SCREW, socket head 28 125242 HOSE, DEF, 50 ft, 3/4 BSPP x 3/4 BSPP (HSDD5# models only) 	1 1 1 2 2
 16 WASHER, flat 31 id 17 16A719 WASHER, flat 18 278151 SCREW, swivel shaft 19 107100 SCREW, cap 20† 110956 PACKING, o-ring, buna-n 22† SWIVEL, elbow 24 16A146 BASE, painted, all models white 16A147 BASE, painted, all models metallic blue 16A148 BASE, painted, all models yellow 16A149 BASE, painted, all models desert sand 25 RING, retaining, ext, 22mm 26 16A134 PEDESTAL, arm, swivel side, all models white 16A135 PEDESTAL, arm, swivel side, all models white 16A136 PEDESTAL, arm, swivel side, all models, yellow 16A137 PEDESTAL, arm, swivel side, all models desert sand 27 16A691 SCREW, socket head 28 125242 HOSE, DEF, 50 ft, 3/4 BSPP x 3/4 BSPP (HSDD5# models only) 	1 1 2 2
 17 16A719 WASHER, flat 18 278151 SCREW, swivel shaft 19 107100 SCREW, cap 20† 110956 PACKING, o-ring, buna-n 22† SWIVEL, elbow 24 16A146 BASE, painted, all models white 16A147 BASE, painted, all models metallic blue 16A148 BASE, painted, all models yellow 16A149 BASE, painted, all models desert sand 25 RING, retaining, ext, 22mm 26 16A134 PEDESTAL, arm, swivel side, all models white 16A135 PEDESTAL, arm, swivel side, all models white 16A136 PEDESTAL, arm, swivel side, all models, yellow 16A137 PEDESTAL, arm, swivel side, all models desert sand 27 16A691 SCREW, socket head 28 125242 HOSE, DEF, 50 ft, 3/4 BSPP x 3/4 BSPP (HSDD5# models only) 	1 2 2
 18 278151 SCREW, swivel shaft 19 107100 SCREW, cap 20† 110956 PACKING, o-ring, buna-n 22† SWIVEL, elbow 24 16A146 BASE, painted, all models white 16A147 BASE, painted, all models metallic blue 16A148 BASE, painted, all models yellow 16A149 BASE, painted, all models desert sand 25 RING, retaining, ext, 22mm 26 16A134 PEDESTAL, arm, swivel side, all models white 16A135 PEDESTAL, arm, swivel side, all models white 16A136 PEDESTAL, arm, swivel side, all models, yellow 16A137 PEDESTAL, arm, swivel side, all models desert sand 27 16A691 SCREW, socket head 28 125242 HOSE, DEF, 50 ft, 3/4 BSPP x 3/4 BSPP (HSDD5# models only) 	1 2 2
 19 107100 SCREW, cap 20† 110956 PACKING, o-ring, buna-n 22† SWIVEL, elbow 24 16A146 BASE, painted, all models white 16A147 BASE, painted, all models metallic blue 16A148 BASE, painted, all models yellow 16A149 BASE, painted, all models desert sand 25 RING, retaining, ext, 22mm 26 16A134 PEDESTAL, arm, swivel side, all models white 16A135 PEDESTAL, arm, swivel side, all models white 16A136 PEDESTAL, arm, swivel side, all models, yellow 16A137 PEDESTAL, arm, swivel side, all models desert sand 27 16A691 SCREW, socket head 28 125242 HOSE, DEF, 50 ft, 3/4 BSPP x 3/4 BSPP (HSDD5# models only) 	2
201 110956 PACKING, o-ring, buna-n 221 SWIVEL, elbow 24 16A146 BASE, painted, all models white 16A147 BASE, painted, all models metallic blue 16A148 BASE, painted, all models gellow 16A149 BASE, painted, all models desert sand 25 RING, retaining, ext, 22mm 26 16A134 PEDESTAL, arm, swivel side, all models white 16A135 PEDESTAL, arm, swivel side, all models, yellow 16A136 PEDESTAL, arm, swivel side, all models, yellow 16A137 PEDESTAL, arm, swivel side, all models, yellow 16A137 PEDESTAL, arm, swivel side, all models, gellow 16A137 PEDESTAL, arm, swivel side, all models desert sand 27 16A691 SCREW, socket head 28 125242 HOSE, DEF, 50 ft, 3/4 BSPP x 3/4 BSPP (HSDD5# models only)	2
221 SWIVEL, elbow 24 16A146 BASE, painted, all models white 16A147 BASE, painted, all models metallic blue 16A148 BASE, painted, all models metallic 16A148 BASE, painted, all models yellow 16A149 BASE, painted, all models desert sand 25 RING, retaining, ext, 22mm 26 16A134 PEDESTAL, arm, swivel side, all models white 16A135 PEDESTAL, arm, swivel side, all models metallic blue 16A136 PEDESTAL, arm, swivel side, all models, yellow 16A137 PEDESTAL, arm, swivel side, all models desert sand 27 16A691 SCREW, socket head 28 125242 HOSE, DEF, 50 ft, 3/4 BSPP x 3/4 BSPP (HSDD5# models only) 19	
16A147 BASE, painted, all models metallic blue 16A148 BASE, painted, all models yellow 16A149 BASE, painted, all models yellow 16A149 BASE, painted, all models desert sand 25 RING, retaining, ext, 22mm 26 16A134 PEDESTAL, arm, swivel side, all models white 16A135 PEDESTAL, arm, swivel side, all models metallic blue 16A136 PEDESTAL, arm, swivel side, all models, yellow 16A137 PEDESTAL, arm, swivel side, all models desert sand 27 16A691 28 125242 HOSE, DEF, 50 ft, 3/4 BSPP x 3/4 BSPP (HSDD5# models only)	1
blue 16A148 BASE, painted, all models yellow 16A149 BASE, painted, all models desert sand 25 RING, retaining, ext, 22mm 26 16A134 PEDESTAL, arm, swivel side, all models white 16A135 PEDESTAL, arm, swivel side, all models metallic blue 16A136 PEDESTAL, arm, swivel side, all models, yellow 16A137 PEDESTAL, arm, swivel side, all models desert sand 27 16A691 SCREW, socket head 28 125242 HOSE, DEF, 50 ft, 3/4 BSPP x 3/4 BSPP (HSDD5# models only)	1
16A148BASE, painted, all models yellow16A149BASE, painted, all models desert sand25RING, retaining, ext, 22mm2616A134PEDESTAL, arm, swivel side, all models white16A135PEDESTAL, arm, swivel side, all models metallic blue16A136PEDESTAL, arm, swivel side, all models, yellow16A137PEDESTAL, arm, swivel side, all models desert sand2716A69128125242HOSE, DEF, 50 ft, 3/4 BSPP x 3/4 BSPP (HSDD5# models only)	1
16A149BASE, painted, all models desert sand25RING, retaining, ext, 22mm2616A134PEDESTAL, arm, swivel side, all models white16A135PEDESTAL, arm, swivel side, all models metallic blue16A136PEDESTAL, arm, swivel side, all models, yellow16A137PEDESTAL, arm, swivel side, all models, yellow16A137PEDESTAL, arm, swivel side, all models desert sand2716A691SCREW, socket head28125242HOSE, DEF, 50 ft, 3/4 BSPP x 3/4 BSPP (HSDD5# models only)	
 sand 25 RING, retaining, ext, 22mm 26 16A134 PEDESTAL, arm, swivel side, all models white 16A135 PEDESTAL, arm, swivel side, all models metallic blue 16A136 PEDESTAL, arm, swivel side, all models, yellow 16A137 PEDESTAL, arm, swivel side, all models desert sand 27 16A691 SCREW, socket head 28 125242 HOSE, DEF, 50 ft, 3/4 BSPP x 3/4 BSPP (HSDD5# models only) 	1
 25 RING, retaining, ext, 22mm 26 16A134 PEDESTAL, arm, swivel side, all models white 16A135 PEDESTAL, arm, swivel side, all models metallic blue 16A136 PEDESTAL, arm, swivel side, all models, yellow 16A137 PEDESTAL, arm, swivel side, all models desert sand 27 16A691 SCREW, socket head 28 125242 HOSE, DEF, 50 ft, 3/4 BSPP x 3/4 BSPP (HSDD5# models only) 	1
 16A134 PEDESTAL, arm, swivel side, all models white 16A135 PEDESTAL, arm, swivel side, all models metallic blue 16A136 PEDESTAL, arm, swivel side, all models, yellow 16A137 PEDESTAL, arm, swivel side, all models desert sand 27 16A691 SCREW, socket head 28 125242 HOSE, DEF, 50 ft, 3/4 BSPP x 3/4 BSPP (HSDD5# models only) 	
models white16A135PEDESTAL, arm, swivel side, all models metallic blue16A136PEDESTAL, arm, swivel side, all models, yellow16A137PEDESTAL, arm, swivel side, all models desert sand2716A69128125242HOSE, DEF, 50 ft, 3/4 BSPP x 3/4 BSPP (HSDD5# models only)	1
16A135PEDESTAL, arm, swivel side, all models metallic blue16A136PEDESTAL, arm, swivel side, all models, yellow16A137PEDESTAL, arm, swivel side, all models desert sand2716A69128125242HOSE, DEF, 50 ft, 3/4 BSPP x 3/4 BSPP (HSDD5# models only)	1
models metallic blue 16A136 PEDESTAL, arm, swivel side, all models, yellow 16A137 PEDESTAL, arm, swivel side, all models desert sand 27 16A691 SCREW, socket head 28 125242 HOSE, DEF, 50 ft, 3/4 BSPP x 3/4 BSPP (HSDD5# models only)	
16A136PEDESTAL, arm, swivel side, all models, yellow16A137PEDESTAL, arm, swivel side, all models desert sand2716A691SCREW, socket head28125242HOSE, DEF, 50 ft, 3/4 BSPP x 3/4 BSPP (HSDD5# models only)	1
models, yellow 16A137 PEDESTAL, arm, swivel side, all models desert sand 27 16A691 SCREW, socket head 28 125242 HOSE, DEF, 50 ft, 3/4 BSPP x 3/4 BSPP (HSDD5# models only)	
16A137 PEDESTAL, arm, swivel side, all models desert sand 27 16A691 SCREW, socket head 28 125242 HOSE, DEF, 50 ft, 3/4 BSPP x 3/4 BSPP (HSDD5# models only)	1
models desert sand 27 16A691 SCREW, socket head 28 125242 HOSE, DEF, 50 ft, 3/4 BSPP x 3/4 BSPP (HSDD5# models only)	
27 16A691 SCREW, socket head 28 125242 HOSE, DEF, 50 ft, 3/4 BSPP x 3/4 BSPP (HSDD5# models only)	1
28 125242 HOSE, DEF, 50 ft, 3/4 BSPP x 3/4 BSPP (HSDD5# models only)	
BSPP (HSDD5# models only)	2
	I
20 16A121 ADM quide all models white	- 0
30 16A121 ARM, guide, all models, white 16A122 ARM, guide, all models, metallic	2
blue	2
16A123 ARM, guide, all models, yellow	- 2
16A124 ARM, guide, all models, desert	2
sand	~
31 16A140 GUIDE, hose, all models, white	-1
16A141 GUIDE, hose, all models, metallic	i
blue	
16A142 GUIDE, hose, all models, yellow	1
16A143 GUIDE, hose, all models, desert	1
sand	- 1
32 NUT, hex, 3/4 x 14 BSPP	1
33 104541 NUT, lock	' 1
34 ◆★ BRACKET, roller	
35 ♦★ PIN, roller	1 8 1
36♦★ BOLT, m6x 20 lg w/patch	1

Ref.			
No.	Part No.	Description	Qty
37♦★		ROLLER, hose	2
38♦★		PIN, roller	2
39♦★		ROLLER, hose	2
40�		NUT, lock, hex	1
41�		BUSHING, pawl (not shown)	1
42�		KIT, pawl, ratchet	1
43�		BOLT, m10 x 40 lg	1
44�		SPRING, ratchet pawl	1
46▲	15W036	LABEL, Warning	1
48�		SCREW, button head m6	4
49🗸	218341	STOP, hose (HSDD5# models only)	2
507		SCREW, mach, phil, pn hd,	2
		(HSDD5# models only)	
517		NUT, hex, jam (HSDD5# models	2
		only)	
52	111799	SCREW, cap, hex hd	6
53	16A390	NUT, hex	6
59�		RATCHET, Aluminum	1

▲ Replacement Danger and Warning labels, tags and cards are available at no cost.

† Included in Swivel and Seal Replacement Kit 24K259

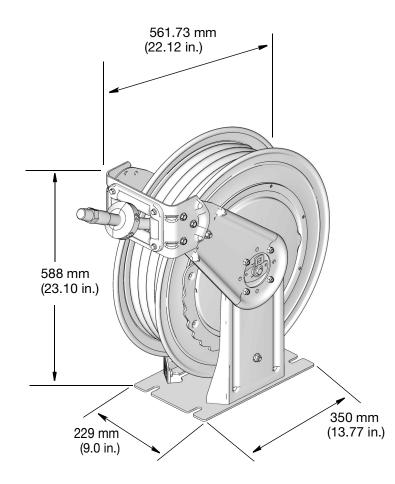
- Included in Ratchet and Latch Replacement Kit 24C995
- ◆ Included in Hose Guide Kit 24C996
- ★ Included in Bulk Head Hose Guide Kit 24C997
- *‡ Included in Spool Replacement Kit 24C998*
- ✓ Included in Hose Stop Replacement Kit 237873



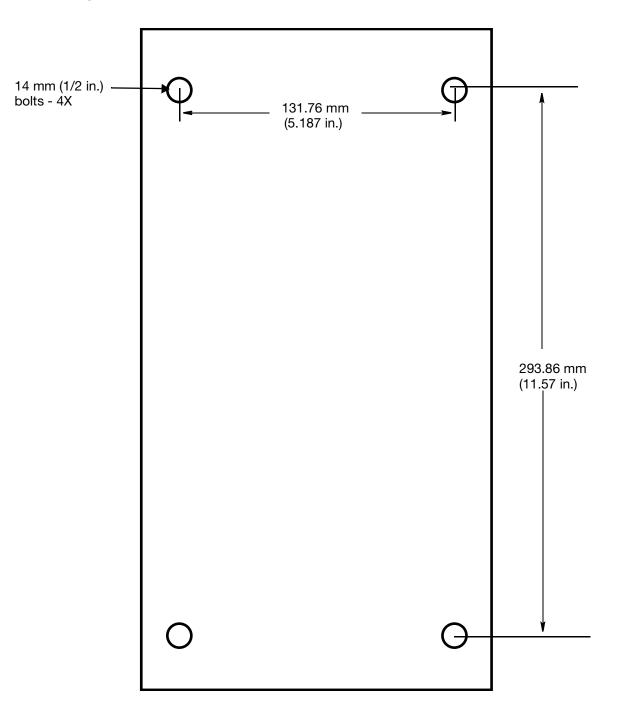
Technical Data

	Model No Application Hose Size Maximum Pressure Inlet Outlet						Outlet	
Model No.	Model No. Application Hose Size PSI Bar Mpa (BSPP) (BSPP)							
HSDD5# HSDDD# DEF 3/4 in. x 50 ft. (19 mm x 1524 cm) 50 3.4 0.34 3/4 inch 3/4 inch								
HSDD5# HSDDD# Bare N/A 50 3.4 0.34 3/4 inch 3/4 inch								
Maximum Dry Weight (without hose)								
HS Models: 98 pounds (44.5 kg)								
Operating Temperature Range: 12°F (-11°C) to 140°F (60°C)								
Sound Data all models:								
Sound Pressure - 85.8 dB(A) calculated at 1 meter per ISO9614.2								
Sound Power - 94.9 dB(A) measured per ISO 9614-2								
Wetted Pa	Wetted Parts SST, Compatible Polyurethane, Fluoroelastomer							

Dimensions



Mounting Pattern



Graco Hose Reel Warranty

Graco warrants all equipment referenced in this document which is manufactured by Graco and bearing its name to be free from defects in material and workmanship on the date of sale to the original purchaser for use. With the exception of any special, extended, or limited warranty published by Graco, Graco will, for a period as defined in the table below from the date of sale, repair or replace equipment covered by this warranty and determined by Graco to be defective. This warranty applies only when the equipment is installed, operated and maintained in accordance with Graco's written recommendations.

Component	Warranty Period
Wear parts, including but not limited to: hose, swivel seals, roller guide	12 months
Reel structural components and spring	36 months
Bare hose reels: all components	12 months

This warranty does not cover, and Graco shall not be liable for general wear and tear, or any malfunction, damage or wear caused by faulty installation, misapplication, abrasion, corrosion, inadequate or improper maintenance, negligence, accident, tampering, or substitution of non-Graco component parts. Nor shall Graco be liable for malfunction, damage or wear caused by the incompatibility of Graco equipment with structures, accessories, equipment or materials not supplied by Graco, or the improper design, manufacture, installation, operation or maintenance of structures, accessories, equipment or materials not supplied by Graco.

This warranty is conditioned upon the prepaid return of the equipment claimed to be defective to an authorized Graco distributor for verification of the claimed defect. If the claimed defect is verified, Graco will repair or replace free of charge any defective parts. The equipment will be returned to the original purchaser transportation prepaid. If inspection of the equipment does not disclose any defect in material or workmanship, repairs will be made at a reasonable charge, which charges may include the costs of parts, labor, and transportation.

THIS WARRANTY IS EXCLUSIVE, AND IS IN LIEU OF ANY OTHER WARRANTIES, EXPRESS OR IMPLIED, INCLUDING BUT NOT LIMITED TO WARRANTY OF MERCHANTABILITY OR WARRANTY OF FITNESS FOR A PARTICULAR PURPOSE.

Graco's sole obligation and buyer's sole remedy for any breach of warranty shall be as set forth above. The buyer agrees that no other remedy (including, but not limited to, incidental or consequential damages for lost profits, lost sales, injury to person or property, or any other incidental or consequential loss) shall be available. Any action for breach of warranty must be brought within 48 months of the date of sale, or 24 months for all other parts.

GRACO MAKES NO WARRANTY, AND DISCLAIMS ALL IMPLIED WARRANTIES OF MERCHANTABILITY AND FITNESS FOR A PARTICULAR PURPOSE, IN CONNECTION WITH ACCESSORIES, EQUIPMENT, MATERIALS OR COMPONENTS SOLD BUT NOT

MANUFACTURED BY GRACO. These items sold, but not manufactured by Graco (such as electric motors, switches, hose, etc.), are subject to the warranty, if any, of their manufacturer. Graco will provide purchaser with reasonable assistance in making any claim for breach of these warranties.

In no event will Graco be liable for indirect, incidental, special or consequential damages resulting from Graco supplying equipment hereunder, or the furnishing, performance, or use of any products or other goods sold hereto, whether due to a breach of contract, breach of warranty, the negligence of Graco, or otherwise.

FOR GRACO CANADA CUSTOMERS

The Parties acknowledge that they have required that the present document, as well as all documents, notices and legal proceedings entered into, given or instituted pursuant hereto or relating directly or indirectly hereto, be drawn up in English. Les parties reconnaissent avoir convenu que la rédaction du présente document sera en Anglais, ainsi que tous documents, avis et procédures judiciaires exécutés, donnés ou intentés, à la suite de ou en rapport, directement ou indirectement, avec les procédures concernées.

Graco Information

For the latest information about Graco products, visit www.graco.com.

For patent information, see www.graco.com/patents.

TO PLACE AN ORDER, contact your Graco distributor or call to identify the nearest distributor. Phone: 612-623-6928 or Toll Free: 1-800-533-9655, Fax: 612-378-3590

All written and visual data contained in this document reflects the latest product information available at the time of publication. Graco reserves the right to make changes at any time without notice.

Original instructions. This manual contains English. MM 3A1767

Graco Headquarters: Minneapolis International Offices: Belgium, China, Japan, Korea

GRACO INC. P.O. BOX 1441 MINNEAPOLIS, MN 55440-1441

Copyright 2011, Graco Inc. is registered to ISO 9001 www.graco.com

Revision D, December 2022